


Town of Cobourg

Service Sustainability Review

Presentation to Town Council

August 24th, 2020



Agenda

- Introduction
- Work Undertaken to Date
- Initial Findings
- Next Steps



Work Undertaken to Date

Component		Status	
1.	Inventory of municipal services	In progress. To date, 33 service profiles have been developed for staff review.	
2.	Process mapping	To be completed.	
3.	Comparative analysis	In progress. Seven municipalities have been included in the comparative analysis.	
4.	Resident survey	In progress. As of August 18, 122 responses have been received.	
5.	Opportunity identification, validation and prioritization	In progress. Opportunities are being identified at each stage of our workplan, with validation to occur in September.	
6.	Final reporting	Scheduled for October 2020 following a review of our final report with the newly appointed CAO.	



Service Delivery Profiles

General Government

- Mayor and Council
- Chief Administrative Officer
- Communications
- Legislative Services
- Finance
- Information Technology
- · Facilities Management
- Human Resources
- Other Programs

Protective Services

- **Building Services**
- Animal Control
- Bylaw Enforcement

Public Works

- Engineering
- Roads and Stormwater
- Crossing Guards
- Transit
- Parking
- Environmental Services
- Wastewater

Community Services

- Parks, Horticulture and Forestry
- Aquatics
- Marina
- Waterfront
- Campground
- Furnace Street Arenas
- Cobourg Community Centre

Cultural Services

- Culture Administration and Other
- Concert Hall
- Special Events
- Library

Planning Services

- Development Planning
- Long-Range and Other Planning

Commercial and Economic Development

- Economic Development
- Venture 13
- Tourism Development

Out Of Scope (No Profile)

- Police
- Fire
- Emergency Management
- Water
- Conservation Authority
- Debt Servicing
- Financial Costs
- Capital Levy



Service Delivery Profiles

Town of Cobourg

Municipal Service Profile

Library

Program

Community Services

Organizational Unit Cobourg Public Library

Type of Service External

Budget (in t	Budget (in thousands)			
Operating Costs	\$	932,700		
Revenues	\$	-		
Net Levy	\$	932,700		
FTEs	١			

Service Overview

The Corporation of the Town of Cobourg Public Library Board (the "Board") provides library services to residents of Cobourg and Hamilton Township from three branches - the main Cobourg Library and branch locations in Bewdley and Gores Landing. The Board provides access to hardcopy and electronic circulating and reference titles, CD's and DVD's, electronic periodicals and electronic databases. The Board also provides internet access through workstations available to the public as well as the use of the branches as wireless hotspots for residents. Additionally, the branches host a variety of programs and activities for residents.

			Service Level		
0			Below Standard	At Standard	Above Standard
	Basis of Delivery	Mandatory			
		Essential			
		Traditional Discretionary			
		Non-Traditional Discretionary			

Service Value

The Board operates community hubs that connect and enrich people and ideas through access to print and electronic collections and other literary resources. The Board also facilitates connectivity and broadband access through access to workstations and wireless hotspots, while providing physical locations for community meetings and programming.

Basis for Delivery

Traditional - While there is no formal requirement for municipalities to establish a public library, a number of municipalities of comparable size to the Township operate libraries. Where municipalities choose to establish and operate libraries, the provisions of the Public Libraries Act

Performance and Benchmarking

The Province of Ontario collects a range of key performance indicators for public libraries, a number of which reflect frequency of use. As summarized below, the Board's performance indicators are consistent with the Provincial average for libraries serving communities with populations of 15,000 to 30,000 residents.

Performance measure	<u>Town</u>	Provincial Average
Circulation rate per capita	7.05	7.15
Circulation per active cardholder	21.16	20.91
Population that are active cardholders	33.32%	37.82%
Public internet access per 10,000 residents	8.00	10.00
In-person library visits per capita	4.29	4.79

In comparison to the selected municipalities (Brighton, Huntsville, Owen Sound, Port Hope), the Town's level of levy support for library services (\$102.93) is in the mid-range of the comparator municipalities, which range from \$71.50 to \$200.58 with an average of \$117.46.

Community Survey

- On-line survey consisting of nine questions:
 - Respondent information (age, time in community, income)
 - Town services (use, importance, service levels)
 - Communications effectiveness
 - Community perspective
 - Comments
- To date, 122 responses have been received
 - 84% reported being over the age of 40, with 40% over the age of 65
 - 62% reported living in Cobourg for more than 10 years, with 31% living in Cobourg for more than 20 years
 - 26% reported income of between \$75,000 to \$100,000, with 38% having an annual income above \$100,000

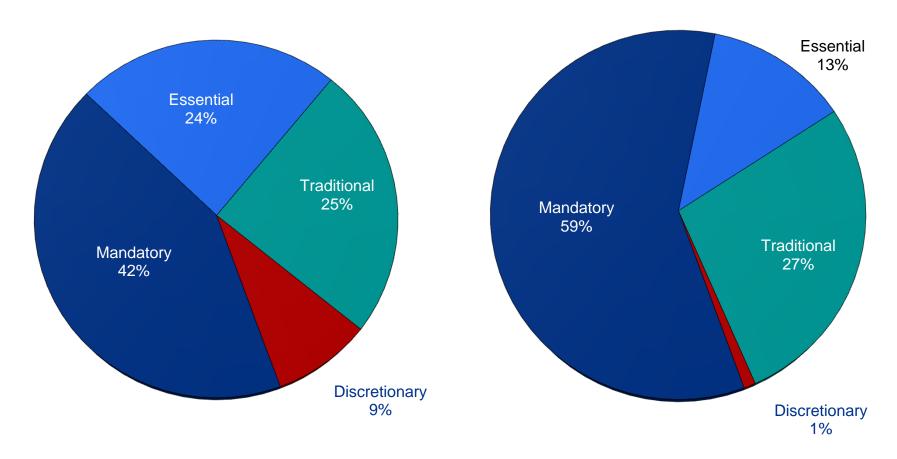


- There appears to be little to no interest on the part of Council for outright service reductions
 - Operating efficiencies and customer service enhancements are the priority objectives of the review



Operating Expenses (2020)

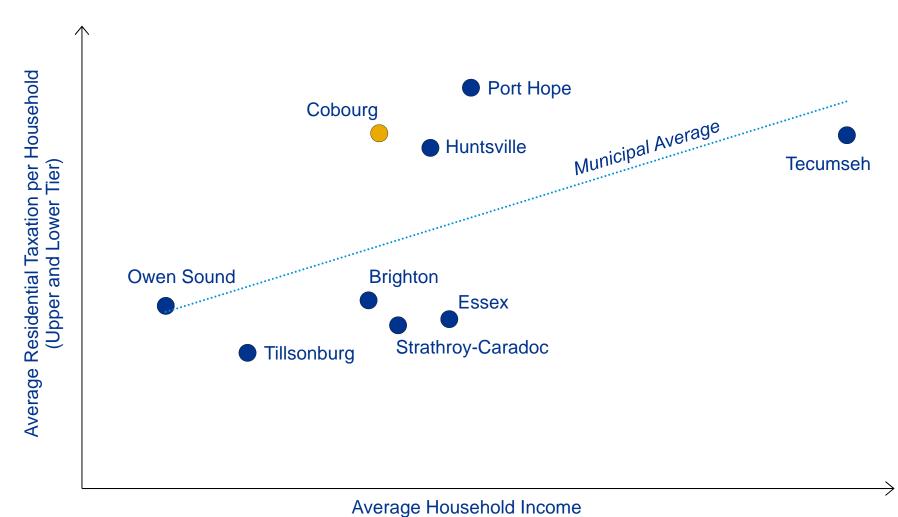
Municipal Levy (2020)





- There appears to be little to no interest on the part of Council for outright service reductions
 - Operating efficiencies and customer service enhancements are the priority objectives for Council
- In comparison to the selected peer municipalities, residential taxes in Cobourg are towards the upper end of the range both in terms of absolute dollar value and as a percentage of average household income
 - Difference reflects lower income levels in Cobourg, fixed cost of delivering certain services and differences in service levels





("KPMG International"), a Swiss entity. All rights reserved. The KPMG name and logo are registered trademarks or trademarks of KPMG International.



- There appears to be little to no interest on the part of Council for outright service reductions
 - Operating efficiencies and customer service enhancements are the priority objectives for Council
- In comparison to the selected peer municipalities, residential taxes in Cobourg are at the upper end of the range both in terms of absolute dollar value and as a percentage of average household income
 - Difference reflects lower income levels in Cobourg, fixed cost of delivering certain services and differences in service levels
- The Town's cost to deliver "core" municipal services is generally consistent with the selected peer municipalities

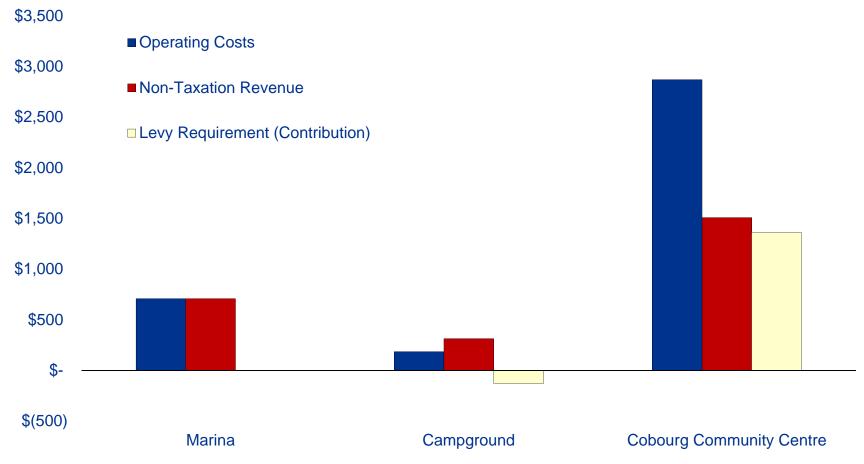


Budgeted Levy Requirement (in thousands)



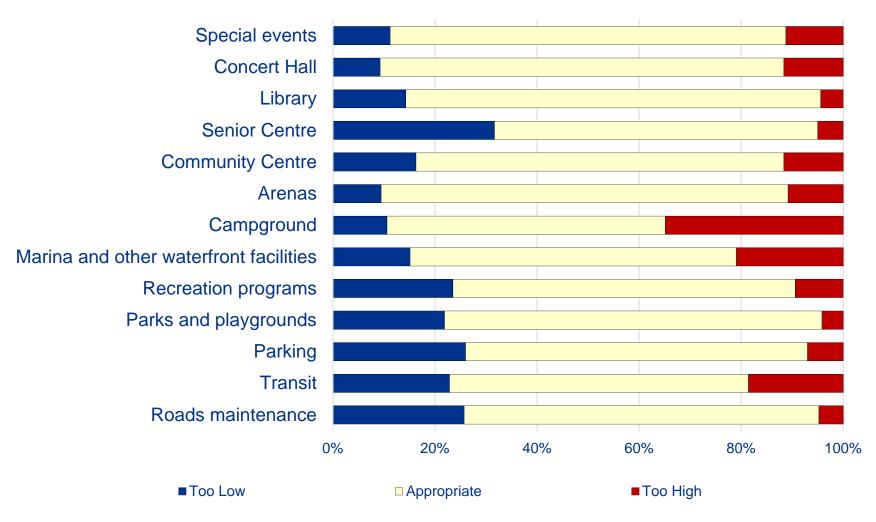


Certain discretionary services have a limited effect on the municipal levy



Initial Survey Results

Respondent View of Service Levels





Next Steps

- Finalization of service profiles
- Completion of process mapping
- Review of draft report with staff
- Review of draft report with new CAO
- Presentation of final report to Council





kpmg.ca









© 2018 KPMG LLP, a Canadian limited liability partnership and a member firm of the KPMG network of independent member firms affiliated with KPMG International Cooperative ("KPMG International"), a Swiss entity. All rights reserved. The KPMG name and logo are registered trademarks or trademarks of KPMG International.

The information contained herein is of a general nature and is not intended to address the circumstances of any particular individual or entity. Although we endeavour to provide accurate and timely information, there can be no guarantee that such information is accurate as of the date it is received or that it will continue to be accurate in the future. No one should act on such information without appropriate professional advice after a thorough examination of the particular situation.